

Teeswater SOUTH BRUCE

COMMUNITY FAÇADE IMPROVEMENT GUIDELINE

TABLE OF CONTENTS



3	Purpose & How to Use This Document	
4	Positioning Statement	
5	Building Materials	
6	Colour Palettes	
10	Fascia Signage Styles	
11	Perpendicular Signage Styles	
12	Awning Style	
14	Lighting Style	
16	Patios	
17	Downtown Centre Floral Landscaping	
20	Public Art	
21	Other Categories	



The facade of a town plan, also known as the architectural frontage or exterior facing, plays a crucial role in shaping the overall aesthetic and character of the town.

The following façade improvement guidelines have been developed to provide a clear identity, look, and feel for Teeswater's downtown commercial buildings. The guidelines align with Teeswater's overarching brand identity — and while they are not intended to be used as policies or by-laws — they are designed to create an **identifiable sense of belonging and community**, and can be mobilized as an evaluation framework for grants and incentives that support the visual goals of South Bruce.




Teeswater stands as a vibrant testament to its robust agricultural heritage, housing significant agri-businesses and cooperatives.

In this community, the heartbeat of agriculture resonates, and innovation and tradition dance hand in hand to deliver a tapestry of unique experiences.

BUILDING MATERIALS

Initiatives and new developments in Teeswater should strive to embody the charm and quaintness of a small farming town while also reflecting the vibrancy of a **growing business community**, fostering a sense of unity, warmth, and an entrepreneurial spirit. Incorporating traditional materials and authentic details in design decisions is key to creating a cozy atmosphere that resonates with the town's agricultural roots. Consider using classic elements like aluminium beadboard, rich textured timbers, and wrought iron with smooth black finishes to evoke the rustic charm of the farming community.

Prioritize inviting design elements that incorporate earthy textures and sustainable materials. Street furniture enhancements should seamlessly embrace an urban rustic style, subtly acknowledging the town's farming identity. Prioritizing these elements will help Teeswater's small-town and farming community appeal, creating a welcoming environment that **seamlessly blends history, charm, and entrepreneurial spirit** for residents and visitors alike.



Iron

Galvanized Steel



Brick

Aluminium Beadboard



COLOUR PALETTES



Branded Colours

The specified colours are in harmony with Teeswater's logo and have been assigned for the embellishment of various elements such as banners, floral arrangements, accent items' paint colors, and overall aesthetics for the interconnected features throughout the community.

PEACH	EVERGREEN	MOSS	GRASS	SOLEIL
#D18365	#0F2C18	#45613A	#80A459	#DCA74E
CMYK 10 / 60 / 66 / 0	CMYK 82 / 52 / 84 / 71	CMYK 68 / 36 / 83 /36	СМҮК 54 / 19 / 82 / 2	CMYK 14 / 35 / 81 / 0
RGB 209 / 131 / 101	RGB 15 / 44 / 24	RGB 69 / 97 / 58	RGB 128 / 164 / 89	RGB 220 / 167 /78
Pantone 2024 C	Pantone 5535 C	Pantone 2266 C	Pantone 576 C	Pantone 2009 C
			ALEDROCH STRADAM VIIII	
C				



Building Façade Colours

The designated colours for Teeswater's façade enhancements have been carefully chosen and maintain a consistent presence across the entirety of South Bruce. Enrich the town's ambience with earth-inspired colour palettes, drawing inspiration from nature. Paint colours should be approved in advance and follow the palette highlighted below.



Complimentary Colours

Whenever feasible, embellishments within the community should adhere to both the **branded and building façade colours** previously outlined. In instances where these colours are unavailable, consider utilizing the following complementary colours.

PEACH	EVERGREEN	MOSS	GRASS	SOLEIL
SLATE	WOOD	SAND	IVORY	STONE
MIST	WINTER	ROSE	BLUSH	CREAM
#56737B	#87AAAA	#AB5F5F	#EFD5D4	#DCA74E
CMYK 70 / 44 / 43 / 12	CMYK 53 / 20 / 32 / 0	СМҮК 524 / 75 / 57 / 7	СМҮК 4 / 17 / 10 / 0	CMYK 14 / 35 / 81 / 0
RGB 86 / 115 / 123	RGB 135 / 170 /170	RGB 171 / 95 / 95	RGB 239 / 213 / 212	RGB 220 / 167 / 78
Pantone 5415 C	Pantone 5493 C	Pantone 2342 C	Pantone 698 C	Pantone 7499 C

Colour Palettes

Exterior Accent Colours

Neighbourhood

0

Although the building materials and façade colours should remain earthy and rustic in nature, accent paints, and colours can be used to brighten the downtown core. These colours should be applied to **accent items only**, like doors, awnings or decorative elements, and should **not** be used for entire buildings.



FASCIA SIGNAGE STYLES



Consider



Flat Panel Signs: Simple, flat signs directly mounted on the building's fascia.



Channel Letter Signs: 3D letters or shapes mounted on the fascia.



Wooden Signs: Rustic or traditional wooden signs which may be carved, painted, or stained.



Metal Signs: Aluminum, stainless steel, or other metals offer durability.

Please Avoid



Backlit Signs: These signs are designed to be illuminated from behind.



Digital Signs: LED or electronic signs that can display dynamic content.



Vinyl Graphics: Adhesive vinyl graphics are applied directly to the fascia.



Awning Signs: Signs incorporated into or attached to awnings.

PERPENDICULAR SIGNAGE STYLES







Consider

- **Rustic Materials**: Opt for wood, wrought iron, and/or galvanized metal.
- **Appropriate Sizing**: Choose sizes that are readable and proportionate to the surrounding environment.
- **Legibility**: Prioritize clear and legible typography.



Please Avoid

- Clutter: Avoid clutter by limiting the number of signs and ensuring each serves a distinct purpose.
- **Busy Branding**: Avoid overly busy graphics or excessive logos.
- **Highly Manufactured Materials**: Avoid the use of plastics or vinyl.

AWNING STYLE



In charming rural communities, businesses often adopt a rustic charm for their awnings, featuring traditional slope and gable awnings.

Awning Style







Consider

- Colour Coordination: Adhere to the prescribed colour scheme detailed on page 6.
- **Simplified Designs**: Minimize the look of clutter and keep to solid or minimal graphics.



To maintain a professional aesthetic, awnings should be regularly cleaned, and any fading or tearing instances should prompt immediate removal.

Please Avoid

.

- **Busy Branding**: Avoid overly busy graphics or excessive logos.
- **Random Colours**: Avoid colours outside the suggested colour scheme detailed on page 6.
- **Overstated Patterns**: Best served by avoiding intricate patterns, with a preference for simple and tasteful stripes.

LIGHTING STYLE

Street lighting often creates a traditional and cozy ambience, enhancing the small-town charm. Utilizing classic wrought iron sconces, lampposts, and hanging fixtures can illuminate the street with a soft glow, contributing to the quaint and inviting atmosphere of the town.





Embrace the opportunity to enhance with additional lighting.

The gentle glow of twinkle lights nestled in trees and the inviting warmth of bistro lights can transform an outdoor space.

PATIOS













Relaxed and casual-chic outdoor spaces feature wooden furniture, including picnic-style tables and benches, alongside wrought iron or eclectic pieces that exude rustic charm with an antique touch. Enliven the atmosphere with vibrant greenery using potted plants, flower boxes, or hanging baskets adorned with colourful flowers. Incorporate soft and ambient lighting through lanterns and other carefully chosen decorative light fixtures to enhance the ambience.

Floral colour suggestions can be found on Downtown Centre Foral Landscaping on page 18.



Seasonal florals in Teeswater's downtown are vital in enhancing the small town's charm, offering aesthetic appeal and contributing to its unique character with a changing identity throughout the seasons.

This connection to nature enhances walkability, fostering harmony in the urban environment and creating an inviting atmosphere. Additionally, these florals play a role in event enhancement, adding a festive atmosphere to town events and festivals.



Flowers enrich the welcoming atmosphere of any space.

Whether in planter boxes, hanging planters, or under-window baskets, they offer a canvas for imaginative design and opportunities to enhance the pedestrian experience.





Consider





Seasonal Displays: Plan for seasonal rotations to keep the display fresh and relevant.

Colour Coordination: Coordinate the floral arrangement with the colour schemes outlined above. Consider the colour of buildings, street furniture, and other urban elements.



Low Maintenance: Choose resilient plants that can thrive in the busy environment of a downtown area with minimal care requirements.

PUBLIC ART



Elevate the charm of Teeswater with a vibrant tapestry of art and design initiatives. Engage with local artists and the community to transform the urban landscape into an inviting canvas that reflects our culture, history, and creativity.

- Commission local artists for dynamic murals celebrating the community's culture, history, and natural surroundings.
- Encourage community participation through painting sessions for benches, planters, functional elements, bike racks, and garbage cans.
- Add artistic elements to crosswalks through colourful patterns or designs, contributing to both safety and aesthetics.












OTHER CATEGORIES













Street Banners

Install decorative street banners that showcase local events, festivals, or seasonal themes, adding a festive and welcoming touch.

Community Bulletin Boards

Install community bulletin boards for posting local events, announcements, and information, fostering a sense of community engagement.


Historical Signage

Incorporate historical signage that provides information about significant landmarks, buildings, or events, enriching the town's cultural narrative. Other Categories



Festive Seasonal Decorations

Embrace seasonal decorations such as themed banners, lights, or window displays to add a festive and celebratory atmosphere.





Strive to ensure that garbage cans, benches, and other street fixtures maintain consistency and align with the overall brand aesthetic, incorporating elements like rustic wood, iron, and a cohesive colour palette that harmonizes with the brand's accents.

